

KUNJABI & CO. Chartered Accountants WANGKHEI KHUNOU, CHECKON IMPHAL - 795 001 FRN - 309115E Tele fax : +91 385 2444228 Tele : +91 385 24442001 e-mail:kunjabi@gmail.com info@kunjabiandco.com

### INDEPENDENT AUDITOR'S REVIEW REPORT OF INTERIM STANDALONE FINANCIAL RESULTS

To

The Board of Directors

Manipur State Power Distribution Company Limited

- We have reviewed the accompanying statements of unaudited financial results of Manipur State Power Distribution Company Limited for the quarter ended 31<sup>st</sup> December 2023
- 2. These statements which are the responsibilities of the Company's Management and approved by the Company's Board of Directors, have been prepared in accordance with the recognition and measurement principles laid down in the Indian Accounting Standards 34 "Interim Financial Reporting" ("Ind AS 34"), prescribed under Section 133 of the Companies Act, 2013 read with relevant Rules issued thereunder and other accounting principles generally accepted in India. Our responsibility is to express a conclusion on the Statements based on our review.
- 3. We conducted our review in accordance with the Standard on Review Engagement (SRE) 2400, Engagements to Review Financial Statements issued by the Institute of Chartered Accountants of India. This Standard requires that we plan and perform the review to obtain moderate assurance as to whether the Financial Statements are free of material misstatement. A review is limited primarily to inquiries of company personnel and analytical procedures applied to financial data and thus provide less assurance than an audit. We have not performed an audit and accordingly, we do not express an audit opinion.
- 4. Based on our review conducted as above, nothing except as stated in Para 5,6 and 7 have come to our attention that cause us to believe that the accompanying statements of unaudited financial results prepared in accordance with applicable accounting standards and other recognised accounting practices and policies have not disclosed the information required to be disclosed including the manner in which it is to be disclosed, or that it contains any material misstatement.
- 5. The company has not made provision for EPF liability for the contractual/daily wage employees whose services are continuously engaged by the company and covered under Employees Provident Fund and Miscellaneous Provisions Act, 1952. Total number of such employees is 560. Thus, expenses and current liabilities are understated and profit is overstated to the extent of such liabilities towards EPF contribution. The extent of such liabilities is not determined.
- 6. Reconciliation of transactions between Head Office and Divisions has not been done.
- 7. Reconciliation of trade receivables between books of accounts and billing system is yet to be done.

Date : 13/06/2024 Place : Imphal



For KUNJABI & CO. Chartered Accountants FRN 309115E

st n LINDA KSHETRIMAYUM Partner Membership No. 511337

UDIN-24511337BKCNPW5356

### [CIN - U40101MN2013SGC008343]

3RD FLOOR, NEW DIRECTORATE BUILDING, IMPHAL DIMAPUR ROAD IMPHAL WEST MN 795001 IN

### BALANCE SHEET AS AT 31st Dec 2023

		Concernant of the second		(Rupees in lakh)
	Particulars	Note No.	31st Dec 2023	30th Sept'2023
I.	EQUITY AND LIABILITIES			
(i)	Shareholders' Funds			
	(a) Share Capital	2	1,005.00	1,005.00
	(b) Reserves & Surplus	3	2,03,634.84	1,99,380.88
(ii)	Non-Current Liabilities			
	(a) Long Term Borrowings	4	70,380.62	72,291.54
	(b) Other Long Term Liabilities	5	23,130.94	24,614.16
	(c) Deferred Tax Liabilities (Net)	6	7,026.65	7,026.65
(iii)	Current Liabilities			
	(a) Trade Payables	7	17,935.39	19,488.76
	(b) Other Current Liabilities	8	4,228.30	4,278.47
	(c) Provisions		729.33	729.33
	Total		3,28,071.06	3,28,814.78
II.	ASSETS			
(i)	Non-Current Assets			
	(a) Property Plant and Equipment and Intangible Assets	9		
	(i) Property Plant and Equipment		2,12,616.96	2,14,047.67
	(ii) Capital Work-In-Progress		32,295.67	31,343.57
	(b) Long-Term Loans & Advances	10	1,744.63	1,750.92
(ii)	Current Assets			
	(a) Inventories	11	921.15	921.15
	(b) Trade Receivables	12	61,895.69	62,634.28
	(c) Cash & Cash Equivalents	13	16,242.23	15,617.33
	(d) Short-Term Loans & Advances	14	1,959.60	1,949.58
	(e) Other Current Assets	15	395.12	550.27
	Total		3,28,071.06	3,28,814.78
	Significant Accounting Policies	1		
	Notes on Financial Statements	2 to 21	1	

As per our Report of even date

For Kunjabi & Co Chartered Accountants Firm Registration No. 309115E

LINDA KSHETRIMAYUM (Partner) Membership No.511337

UDIN: 2 4511337 BKC 4864 535 Place : Imphal Date : 13, 6, 2024 FRN 309115E Lich

Laishram Birdas Singh Company Secretary (PAN AFFPL5263E) For & on behalf of the Board

Hijam Shantikumar Singh Managing Director DIN: 10331278

Mangsatabam Rabi Singh Director DIN: 10423605

Heigrujam Chitaljit Meetei Chief Financial Officer (PAN BBCPM6294C)

MSPDCL

(Dungag in Lable)

[CIN - U40101MN2013SGC008343]

3RD FLOOR, NEW DIRECTORATE BUILDING, IMPHAL DIMAPUR ROAD IMPHAL WEST MN 795001 IN

STATEMENT OF PROFIT AND LOSS FOR THE QUARTER ENDED ON 31st Dec 2023



	Particulars	Note No.	As at 31st Dec 2023	<i>(Rupees in Lakh)</i> As at 30th Sept' 2023
I. II.	Revenue from Operations Other Income(Non-Tariff)	16 17	16,150.03 11,547.38	15,845.60 8,830.84
III.	Total Income (I + II)		27,697.40	24,676.44
IV.	Expenses: Purchases of Power Deposit Work Expenses Changes in inventories		19,980.51 114.86	20,513.11 31.78
	Employee Benefits Expense	18	1,987.27	1,815.76
	Finance Cost		638.61	672.22
	Other Expenses	19	176.47	254.59
	Depreciation & Amortisation	9	1,430.71	1,430.71
	Total Expenses (IV)		24,328.44	24,718.18
v.	Profit before exceptional and extraordinary items and tax (III-IV)		3,368.97	-41.74
VI.	Exceptional Items			CRAPTIC COLOR
VII.	Profit before extraordinary items and tax (V - VI)		3,368.97	-41.74
VIII. IX	Extraordinary Items Provision for Doubtful Debts Prior Period Adjustments Profit before tax (VII-VIII)		3,368.97	-41.74
X	Tax Expense: (1) Current Tax (2) Deferred Tax			
XI	Profit (Loss) for the period from continuing operations (IX-X)		3,368.97	-41.74
XII	Profit/(loss) from Discontinuing Operations			
XIII				
XIV	Profit/(loss) from Discontinuing operations (after tax) (XII-XIII)		3,368.97	-41.74
xv	Profit / (Loss) for the period (XI+XIV)		3,368.97	-41.74
	Earning per equity share (Par Value Rs.10/- each):	20		and the second second
	(1) Basic (2) Diluted		33.52 33.52	-0.42 -0.42
	Significant Accounting Policies	1		
	Notes on Financial Statements	2 to 21		

As per our Report of even date

For Kunjabi & Co **Chartered Accountants** Firm Registration No. 309115E



O ACC

(Partner) Membership No.511337

UDIN: 245/1337 BKCNPW 5356 Place : Imphal Date : 13.6.2024

Laishram Birdas Singh **Company Secretary** (PAN AFFPL5263E)

For & on behalf of the Board

Hijam Shantikumar Singh Managing Director DIN: 10331278

Mangsatabam Rabi Singh Director DIN: 10423605

Heigrujam Chitaljit Meetei **Chief Financial Officer** (PAN BBCPM6294C)

[CIN - U40101MN2013SGC008343]




(Rupees in Lakh)

CASH FLOW STATEMENT FOR THE QUARTER ENDED 31st Dec 2023

			Indpees in Dunit
Pa	rticulars	As at 31st Dec 2023	As at 30th September 2023
A. CA	SH FLOW FROM OPERATING ACTIVITIES		
Ne	t Profit before Tax	3,368.97	(41.74)
Ad	ld/(Less) : Adjustments		
De	preciation	1,430.71	1,430.71
Op	perating Profit before Working Capital Changes	4,799.68	1,388.98
Ad	ljustment for change in :		
	ncrease)/Decrease in Inventories		
(Ir	ncrease)/Decrease in Trade Receivables	738.59	(4,954.54)
(Ir	ncrease)/Decrease in Short Term Loans & Advances	(10.02)	
(Ir	ncrease)/Decrease in Other Current Assets	155.15	(0.02)
	crease/(Decrease) in Trade Payables	(1,553.37)	499.62
	crease/(Decrease) in Provisions	in the second second second	
In	crease/(Decrease) in Other Current Liabilities	(50.17)	287.07
Ca	sh generated from Operations	4,079.86	(2,779.38)
Di	rect Taxes Paid		Mark Editors
Ca	sh Flow from Before Extra Ordinary Items	4,079.86	(2,779.38)
Ex	traordinary Items		
Ne	et Cash Flow from Operating Activities	4,079.86	(2,779.38)
B. CA	SH FLOW FROM INVESTING ACTIVITIES	and the second s	Service 1
(Ir	ncrease)/Decrease in Fixed Assets		Constant of the second
(Ir	ncrease)/Decrease in Capital Work in Progress	(952.10)	(3,276.73)
(Ir	ncrease)/Decrease in Long Term Loans & Advances	6.29	
Ca	sh Flow From Investing Activities	(945.81)	(3,276.73)
220.55	SH FLOW FROM FINANCING ACTIVITIES		
	sue of Share Capital	des services and the	100 State 100
In	crease/(Decrease) in Reserves & Surplus	885.00	-952.10
	crease/(Decrease) in Long Term Borrowings	-1,910.92	3,139.60
In	crease/(Decrease) in Long Term liabliltiy	(1,483.22)	
Ca	sh Flow From Financing Activities	-2,509.15	4,446.55
D. NI	ET INCREASE/(DECREASE) IN CASH AND CASH EQUIVALENTS (A+B+C):	624.91	(1,609.57)
Ca	sh & Cash Equivalents at the Beginning of the year	15,617.33	17,226.90
	sh & Cash Equivalents at the Closing of the year	16,242.23	15,617.33


As per our Report of even date

For Kunjabi & Co Chartered Accountants Firm Registration No. 309115E



John

Laishram Birdas Singh Company Secretary (PAN AFFPL5263E)





# Note 1 Significant Accounting Policies

After the unbundling from the Electricity Department, Government of Manipur (EDM), MANIPUR STATE POWER DISTRIBUTION COMPANY LIMITED (MSPDCL) needs to follow accounting policy and standards that are applicable to all companies under the Companies Act, 2013. Further Electricity Act 2003 that repealed the Electricity (Supply) Act 1948 laid out detailed accounting policies and standards.

Under the Companies Act 2013, all Companies unless exempted are to prepare their accounts using the Accounting Standards as notified by the Central Government as stated U/S 133 of the Companies Act, 2013 (Under advise from the National Advisory Committee on the Accounting Standards) which are applicable for all Companies. More over the Companies Act, 2013 also requires the Balance Sheet of the Company to be prepared in the form as laid out in Schedule III to the Act. Under this Schedule the Company needs to set out Significant Accounting Policies followed by the Company. The following paragraphs set out illustratively the significant accounting policies:

### 1. Basis of preparation of financial statements

The company is a public limited company registered under the provisions of Companies Act, 1956. The company is governed by the Electricity Act, 2003. The provisions of the Electricity Act, 2003 read with the rules made thereunder prevail wherever the same are inconsistent with the provisions of the Companies Act, 2013 in terms of section 174 of the Electricity Act, 2003. The accounts have been prepared on the basis of going concern concept and under the historical cost convention. The company adopts accrual basis in preparation of its accounts to comply in all material aspects with Generally Accepted Accounting Principles (GAAP) and the accounting standards issued by the Companies (accounting standards) rules, 2006 as per notification no. G.S.R.739(e) dated 7th December, 2006.

### 2. Use of Estimates

The preparation of financial statements in conformity with Generally Accepted Accounting Principles requires estimates and assumptions to be made that affect the reported amounts of assets and the liabilities, disclosure of contingent liability on the date of the financial statements and the reported amounts of revenues and expenses during the reporting period. Differences between actual results and estimates are recognized in the period in which results are known / materialized.

### 3. Government Grant

- a) Grants-in-aid received from State Government or other authorities towards capital expenditure for projects, betterment of system operation and specific depreciable assets are shown as "Balance Grant" until the utilization of Grant.
- b) Grant received for specific depreciable assets are treated as deferred income and reflected under group head Reserve and Surplus and recognized in the profit and loss account over the useful period of life and in proportion to which depreciation on these assets is provided.
- c) Grants relating to revenue nature are accounted for on a systematic basis in the Statement of Profit and Loss over the period necessary to match them with the related cost which they are intended to compensate.





Chief Floancial Officer MSPDCL



d) Grants Received from Government have been treated as per instructions of the Granting Government.

### 4.Fixed Assets

- a) Fixed assets of the company are recorded in the books of accounts and disclosed in Annual Accounts as transferred from EDM as on 1<sup>st</sup> day of February2014 and subsequent additions made by the company during the year.
- b) All other Fixed Assets excluding paragraph 4(a) above are stated at historical cost less depreciation. Historical cost comprises the cost of acquisition and any other applicable costs attributable in bringing the assets to their working condition for their intended use, is inclusive of freight, duties & taxes (other than those subsequently recoverable from taxing authorities), levies, borrowing costs & all incidentals attributable to bring the asset ready for intended use.
- c) In case of fixed assets, for new projects / extension, the related expenses and interest cost up to the date of commissioning attributable to such project / expansion are capitalized.
- d) In case of Commissioned assets where final settlement of bills with contractors is yet to be effected, capitalization is made on provisional basis subject to necessary adjustment in the year of final settlement.
- e) Incidental expenditure prior to construction, preliminary project expenditure on identification, survey/ feasibility studies of projects etc is apportioned to capital work in progress on the basis of accretion there to. These expenses however are charged to profit and loss account if project is abandoned.
- f) Expenses incurred during the construction period including interest expense by construction divisions/ subdivisions are capitalized and accounted as cost of capital assets.
- g) The company capitalizes the cost of new transformers used for new sub-station, augmentation and replacement. The cost of repair of old/ burnt transformers is charged off to Repair and Maintenance Expenses.
- h) The capital work in progress is stated at cost inclusive of all direct and proportionate overhead costs incurred.
- i) The direct incidental cost incurred by the company at project and planning units for the period are apportioned to respective Capital Work-in-Progress on the basis of cumulative accretions.
- j) The costs incurred and revenue generated during the Trial Runs Stage of the Project / Power Station are capitalized.
- k) The costs incurred on identification, survey and feasibility studies of a project under sanction are shown as a distinct item in capital work in progress till the period of its rejection or three years, whichever is earlier. In case of rejection, the expenses are charged to revenue in the year of its rejection.

Chief Financial Officer

**Company Secretary** 

SPDCL

1) Fixed Assets costing individually up to Rs. 5,000/- are charged to revenue in the year of purchase. Cost of all Mobile Phones is charged off to Revenue during the year of purchase.

Managing Director

MSPDCL





- m)Assets retired from active use and held for sale are valued at cost or Net Realisable Value whichever is lower.
- n) Intangible Assets are capitalized at cost less accumulated amortization and impairment losses, if it is probable that the future economic benefits that are attributable to the assets will flow to the Company.
- o) The cost of Software (which is not an integral part of the related hardware) acquired for internal use and resulting in significant future economic benefits, is recognized as intangible assets in the books of accounts when the same is ready for its intended use.

### 5. Borrowing Cost


Borrowing costs that are attributable to the acquisition or construction of qualifying assets are capitalized as part of the cost of such assets. A qualifying asset is one that takes substantial period of time to get ready for its intended use. Other borrowing costs not attributable to the acquisition or construction of any capital asset are recognized as expenses in the period in which they are incurred.

### 6. Depreciation /Amortization

- a) The company provides depreciation on straight line method to the extent of 90% of the cost of asset following the rates notified by Companies Act 2013.
- b) Depreciation on additions/deletions of assets is provided on pro-rata basis from/up to the month in which the asset is available for use/disposal. Where the life and/or efficiency of an asset is increased due to renovation and modernization, the expenditure thereon along with its unamortized depreciable amount is charged prospectively over the revised useful life determined by technical assessment.
- c) Assets procured during the year costing Rs 5,000/- or less are charged to revenue during the year. This policy has been adopted generally across all categories of assets.
- d) On scrapping / obsolescence of an assets, the cost of assets and accumulated depreciation on it is withdrawn and transferred to a profit & loss account.
- e) Leasehold property is amortized over a period of lease.
- f) Expenses capitalized on account of purchase of new application software, implementation of the said software by external third party consultants and purchase of licenses are amortized over their estimated useful lives not exceeding ten years. Other intangible assets are amortized over the period for which benefits are estimated to generate sufficient economic benefits.

### 7. Impairment of Assets

The Company at the Balance Sheet date assesses individual fixed assets and groups of assets constituting "Cash Generating Units" (CGU) for impairment, if circumstances indicate a possibility or warrant such assessment. Provision is made for impairment of such assets or CGU if carrying cost is higher than recoverable amount.





### 8. Critical/ Insurance Machinery Spares

- a) Machinery spares procured along with the Plant & Machinery, whose use is expected to be irregular, are capitalized separately, if cost of such spares is known. If cost of such spares is not known, these are capitalized along with concerned plant.
- b) Machinery spares procured subsequently are also capitalized in the year of purchase.
- c) Machinery spares are depreciated fully over the remaining useful life of the related plant and machinery.
- d) Written Down Value of old Machinery Spares is charged to revenue in the year in which such spares are replaced and the old relevant spares are found to be of no further use. However, if the old relevant spares can be repaired and reused, then both are continued to be depreciated over the remaining useful life of the relevant asset.
- e) The repair charges of the old relevant spares are charged to statement of profit and loss.
- f) Other spares are treated as "Stores & Spares" forming part of the inventory, valued at cost or net realizable value whichever is lower and expensed when issued.

### 9. Inventories

Stock of materials, stores, spare parts is valued at lower of cost or net realizable value, and cost is determined on weighted average cost method. Cost comprises of cost of purchase including duties and taxes (except those which are subsequently recoverable from the taxing authorities) and other costs incurred in bringing them to their present location and condition. Losses towards unserviceable and obsolete stores and spares identified on review are provided in the accounts.

### **10. Power Purchase Cost**

The cost of power purchase under long term agreement is subject to revision based on tariff orders notified by the appropriate commission of respective power generators. The portion of the power purchase cost which is dependent upon such finalization is accounted for as and when such bills/ demands are received from the power generators.

### **11. Revenue Recognition**

- a) Sale of electricity is accounted for based on tariff rates approved by the JERC, inclusive of Fuel Adjustment Charges to the end of the accounting period.
- b) Other income is recognized on accrual basis. Sale of scrap and any other item is accounted when the same is contracted to be sold. Recoveries on account of Liquidated Damages are recognized as income on actual basis.
- c) The Company follows the method of recognizing the revenue surplus (PAT) for the year based on the provisions of Electricity Act 2003.
- d) The Company recognizes revenue to the extent billed during a period. Any unbilled sale is recognized as and when a bill is raised for the same. In case of prepaid connections, revenue is recognized on basis of sale of prepaid vouchers irrespective of usage by consumer and this process is be followed consistently.







### **12. Investments**

- a) Long term investments are carried at cost, less provision for diminution other than temporary, if any, in the value of such investments.
- b) Current investments are carried at lower of cost and fair value.

### 13. Earning Per Share

The Company reports basic and diluted earnings per share (EPS) in accordance with Accounting Standard-20, Earning Per Share. The Basic EPS has been computed by dividing the income available to equity share holders by the weighted average number of equity shares outstanding during the accounting period.

### 14. Foreign Currency transactions

A foreign currency transaction is recorded, on initial recognition in the reporting currency, by applying to the foreign currency amount the exchange rate between the reporting currency and the foreign currency prevailing on the date of the transaction. At the Balance Sheet date, foreign currency monetary items are reported using the closing rate. Gain or loss, if any, is recognized in the Statement of Profit and Loss for the year. The gain or loss arising on account of exchange rate differences between the payment date and transaction date is charged to the Statement of Profit and Loss.

### **15. Employee Benefits**

- a) Short Term Employee Benefits: The Company recognizes the undiscounted amount of short term employee benefits expected to be paid in exchange for services rendered as liability (accrued expense).
- **b) Post-employment benefits:** In case of new recruits Defined Benefit Plan like Gratuity and Leave encashment Provision for accruing liability for gratuity and leave encashment on retirement is made on the basis of the liability as actuarially determined as at the year end.
- c) Benefits to Employees on Deputation: The retirement benefits like gratuity, leave encashment, provident fund and any other terminal benefits to the employees on deputation from the Electricity Department, Government of Manipur will be borne by the Government of Manipur and hence, no provision for same is made in the books of the company.

### 16. Leases

- a) Finance Lease: In respect of assets acquired on finance lease the lease rentals are charged to the Statement of Profit and Loss as and when the same accrue. Assets acquired subsequent to 1<sup>st</sup> day of July, 2012 are classified as Finance leases, where the Company has substantially all the risks and rewards of ownership, such assets are capitalized at the inception of the lease at the lower of fair value or the present value of minimum lease payments and a liability is created for an equivalent amount. Lease rentals paid are allocated between the liability and interest cost, so as to obtain a constant periodic rate of interest on outstanding liability for each period.
- **b) Operating Lease:** Assets taken on lease under which all the risks and rewards of ownership are effectively retained by the lessor are classified as operating lease. Lease payments under operating leases are recognized as expense on straight line basis.





### 17. Taxation

- a) Income Tax: Current tax is determined as per the provisions of the Income Tax Act, 1961 in respect of Taxable Income for the year, after considering permissible tax exemption, deduction / disallowance. Current tax when provided under the minimum alternate tax provisions of section 115JB of the Income Tax 1961, the benefit of credit against such payments is available over a period of 10 subsequent assessment years and will be recognized when actually realized.
- **b)** Deferred Tax: Deferred tax is recognized on timing differences being the difference between taxable income and accounting income that originate in one period and are capable of reversal in one or more subsequent periods, subject to consideration of prudence by applying the tax rate and laws enacted or substantially enacted by Balance Sheet date as per the Accounting Standard-22 "Accounting for tax on Income". In respect of unabsorbed depreciation or carried forward losses, deferred tax assets are recognized only to the extent there is virtual certainty of realization in future. Other deferred tax assets are recognized only to the extent there is reasonable certainty of realization in future.

### 18. Significant Event Occurring after the Balance sheet Date

- a) Contingent losses are to the extent identifiable as devolving on the company have been provided for in the profit and loss account based on materiality and probability of occurrence of the contingent event.
- b) Events occurring after the balance sheet date are given effect in the financial statements only if they provide further evidence for the estimations of amounts relating to conditions that existed at the Balance Sheet date.

### **19. Prior Period Items and Extra-Ordinary Items**

- a) Adjustments arising due to errors or omissions in the financial statements of earlier years are accounted under "Prior Period".
- b) Prior period items & extraordinary transactions are disclosed separately in the profit & Loss account in accordance with the requirement of AS-5. For this purpose, prior period items are those items which arise out of errors or omissions.

### 20. Prepaid Expenditure

- a) Expenses related to the succeeding period incurred in the current period shall be recorded as prepaid expenses based on materiality.
- b) Prepaid Expenses upto Rs 10,000/- are accounted under appropriate heads of accounts.

### 21. Provisions, Contingent Liabilities and Contingent Assets

Provisions involving substantial degree of estimation in measurement are recognized when there is a present obligation as result of past events and it is probable that there will be an outflow of resources. Contingent liabilities are not recognized but are disclosed in the notes. Financial effect of contingent liabilities is disclosed based on information available up to the date on which financial statements are approved. Contingent assets are not recognized in the financial statements.







Note : 2

Particulars of Share Capital :

Particulars		As at 31st D	ec 2023	As at 30th Sept 2023	
		No. of Shares	Amount	No. of Shares	Amount
Authorised					
Equity Shares of Rs. 10/- each		1,50,00,000	1,500.00	1,50,00,000	1,500.00
Issued Subscribed & Fully Paid up					
Equity Shares of Rs. 10/- each		1,00,50,000	1,005.00	1,00,50,000	1,005.00
	Total	1,00,50,000	1,005.00	1,00,50,000	1,005.00

### (b) Disclosure pursuant to Note no. 6(A)(d) of Part I of Schedule III to the Companies Act, 2013

### Note:

Out of above total paid up capital, Rs. 10 Crores(1 crore Eq. Shares of Rs 10/- each) has been issued to Manipur State Power Company Limited for consideration other than cash as per the Manipur State Electricity Reforms Transfer Scheme 2013.

### Note : 2.1

Reconciliation of number of shares outstanding at the beginning & at the end of the reporting period :

Particulars	As at 31st D	As at 30th Sept 2023		
Farticulars	No. of Shares	Amount	No. of Shares	Amount
Shares outstanding at the beginning of the year	1,00,50,000	1,005	1,00,50,000	1,005
Shares Issued during the year	-	-	S. S. Sandar March	Seles and I
Shares outstanding at the end of the year	1,00,50,000	1,005.00	1,00,50,000	1,005.00

### Note : 2.2

The rights, preferences and restrictions attaching to each class of shares including restrictions on the distribution of dividends and the repayment of capital

All the equity shares of the company are issued with same rights & previledges as other equity shares.

### Note : 2.3

Shares in respect of each class in the company held by the holding company or its ultimate holding company including shares held or by subsidiaries of the holding company or the ultimate holding company in aggregate:

Protievlaus	As at 31st	Dec 2023	As at 30th Sept 2023	
Particulars	No. of Shares	Amount	No. of Shares	Amount
1,00,00,000 Eq. Shares held by Manipur State Power Company		1,000.00		1,000.00
Limited, the Holding Company	Sector Sector Sector	and the second second		

### Note : 2.4

Shares in the company held by shareholders holding more than 5 percent shares :

Death land	As at 31st I	Dec 2023	As at 30th Sept 2023	
Particulars	No. of Shares	Amount	No. of Shares	Amount
Manipur State Power Company Limited	1,00,00,000.00	99.50%	1,00,00,000.00	99.50%

### Note : 2.5

SI No Name of Promoter	No of Shares	% of total Shares
1 Government of Manipur	50,000.00	0.50%



aging Director MSPDCL

Chief Financial Officer **Company Secretary** 

Notes Forming Part of Financial Statements for the Quarter Ended 31st Dec 2023



6 .

### Note:3

### **Reserve & Surplus :**

Particulars	As at 31st Dec 2023	As at 30th Sept 2023
Faiticulais	Amount (Rs. in lakh)	Amount (Rs. in lakh)
(a) Capital Reserves		4 (1) (1) (1) (1) (1) (1) (1) (1) (1) (1)
Opening Balance	2,29,018.04	2,29,970.14
(+) Current Year Transfer	and the second	
(+) Deferred Income to be amortised	1,837.10	
(-) Amortisation	952.10	952.10
(-) Reversal	•	
Closing Balance	2,29,903.03	2,29,018.04
(b) Profit & Loss Account	and the second	
Opening Balance	(29,637.16)	(29,595.42)
(+) Current Year Transfer	3,368.97	(41.74)
Closing Balance	(26,268.19)	(29,637.16)
Tota	l (a+b) 2,03,634.84	1,99,380.88

### Note:4

### Long Term Borrowings :

Particulars	As at 31st Dec 2023	As at 30th Sept 2023
Particulars	Amount (Rs. in lakh)	Amount (Rs. in lakh)
Secured Rural Electrification Corporation Limited (RAPDRP part B) (Secured By Charge over Assets amounting to Rs 3988 lakh) State Bank of India	1,702.89	1,994.39
Power Finance Corporation (PFC) (Secured By Charge over Assets amounting to Rs 35900 lakh is convertible into Grant on fulfilment of stipulated Terms & Conditions of implementation of the project )	24,023.97	24,023.97
PFC Loan (LPS) (Secured by Guarantee from Govt. Of Manipur)	7,845.80	8,066.50
RECL Loan (LPS) (Secured by Guarantee from Govt. Of Manipur)	8,066.50	8,066.50
PFC Loan (Atmanirbhar) (Secured by Guarantee from Govt. Of Manipur)	5,032.10	5,574.00
RECL Loan (Atmanirbhar) (Secured by Guarantee from Govt. Of Manipur)	4,839.22	5,574.00
Rural Electrification Corporation (Prepaid Meter-16113) (Secured by Guarantee from Govt. Of Manipur)	8,260.00	8,260.00
Rural Electrification Corporation (Prepaid Meter-16114) (Secured by Guarantee from Govt. Of Manipur)	6,313.81	6,313.81
Rural Electrification Corporation (Street Lamp-16115) (Secured by Guarantee from Govt. Of Manipur)	1,291.98	1,291.98
Rural Electrification Corporation (SS II) (Secured by Guarantee from Govt. Of Manipur)	2,581.04	2,597.26
Unsecured		
Rural Electrification Corporation (RGGVY)	423.30	529.13
Total	70,380.62	72,291.54



87 M Managing Director MSPDCL Director MSPDCL



til

Notes Forming Part of Financial Statements for the Quarter Ended 31st Dec 2023



ę.

### Note:5

Other Long Term Liabilities :

Particulars		As at 31st Dec 2023	As at 30th Sept 2023	
Faitteniais		Amount (Rs. in lakh)	Amount (Rs. in lakh)	
Security Deposit/ Retention Money/Earnest Money		208.73	208.73	
Creditors for Capital Goods*		8,403.84	9,816.90	
Consumer Security Deposits		3,878.20	3,815.01	
Retention Money	6.00	4,889.97	4,995.77	
Deposits against works	Sec. 1	5,750.20	5,777.75	
	Total	23,130.94	24,614.16	

### Note:6

Deferred Tax Liabilities (Net):

Particulars	As at 31st Dec 2023	As at 30th Sept 2023	
Faiticulais	Amount (Rs. in lakh)	Amount (Rs. in lakh)	
Deferred Tax Liabilities towards Fixed Assets	7,026.65	7,026.65	
	7,026.65	7,026.65	



Chief, Financial Officer. Managing Director MSPDCL Company Secretary Director MSPDCL MSPDCL MSPDCL 1 .

Notes Forming Part of Financial Statements for the Quarter Ended 31st Dec 2023



### Note:7

### Trade Payables due for payment:

Particulars	As at 31st Dec 2023	As at 30th Sept 2023
Faiticulais	Amount (Rs. in lakh)	Amount (Rs. in lakh)
Sundry Creditors	17,935.39	19,488.76
Unbilled Dues		A State of the second
	17,935.39	19,488.76

### Note:8

### Other Current Liabilities :

Amount (Rs. in lakh) 505.54
505.54
2,554.67
1,052.70
165.56
4,278.47

### Note : 8.1

In accordance with the noticfication no GSR 719(E) dated 16.11.2007 issued by the Ministry of Corporate Affairs certain disclosures are required to be made relating to Micro & Small enterprise as defined under MSME Act 2006. The company is in the process of compiling the relevant information from its suppliers about their coverage under the said Act. Since the relevant information is not available, disclosures in respect of the same is not made.



Managing Director Director MSPDCL



[CIN - U40101MN2013SGC008343] 3RD FLOOR, NEW DIRECTORATE BUILDING, IMPHAL DIMAPUR ROAD IMPHAL WEST MN 795001 IN

# Note: 9

Particulars		Gross Block	Block			Accumul	Accumulated Depreciation	iation		Net	Net Block
	Opening Balance as at 01-10-2023	Additions	Disposals/ Reversal	Closing Balance as at 31-12-2023	Opening Balance as at 01-10-2023	Charged during the Depreciatio period n for Prior Period- Charged during the period	Depreciatio n for Prior Period- Charged during the period	Amortisation of Deffered Income	Closing Balance as at 31-12-2023	Closing Balance as at 31-12-2023	Closing Balance as at 30-09-2023
Tangible Assets -Distribution Assets											
Plant & Machinery	2,32,277.55			2,32,277.55	29,837.49	351.14		935.59	31,124.23	2.01.153.32	2.02.440.05
Building	6,935.91		,	6,935.91	515.48	6.89		16.51	538.88	6.397.03	6.420.43
Furniture & Fitings	139.76		3	139.76	103.04	3.03			106.07	33.70	36.72
Computer	977.49		1	977.49	803.92	62.21			866.13	111.37	173.57
Heavy Equipments	5.48			5.48		•			•	5.48	5.48
Heavy Vehicle	87.98		*	87.98	40.67	1.20		And a second	41.87	46.11	47.31
Office Equipments	4.02			4.02	4.02	4			4.02	0.00	0.00
Vehicles	585.89			585.89	482.74	15.11			497.85	88.05	103.15
Land & Land Development	35.36			35.36		•				35.36	35.36
Software	1,546.53		,	1,546.53	1,520.11	2.52			1,522.63	23.91	26.42
-Generation Assets						• •					
Plant & Machinery	4,925.08		1	4,925.08	1,287.82	31.33			1,319.15	3,605.93	3,637.26
Building	1,347.89		,	1,347.89	226.35	5.20			231.55	1,116.34	1,121.54
Furniture & Fitings	2.82	•	1	2.82	2.82	•			2.82	•	
Computer	0.10			0.10	0.10	•			0.10	•	
Office Equipments	4.79	•		4.79	4.79				4.79	•	
Vehicles	3.14	•	•	3.14	2.77	•			2.77	0.37	0.37
Total	2,48,879.80	•		2,48,879.80	34,832.13	478.61	•	952.10	36,262.85	2,12,616.96	2,14,047.67
Previous Period	2.48.879.80			2.48.879.80	33,401.42	478.61		952.10	34.832.13	2 14 047 67	2 15 478 38

**CapitalWork in Progress** 



309115E

-RN

CHA

ACCO



Company Secretary MSPDCL

31,343.57 2,15,478.38

2,14,047.67 31,343.57

MSPDCI



Notes Forming Part of Financial Statements for the Quarter Ended 31st Dec 2023

### Note:10

Long-Term Loans & Advances

Particulars	As at 30th Dec, 2023	As at 30th September, 2023	
	Amount (Rs. in lakh)	Amount (Rs. in lakh)	
Advance towards Capital Goods/Contractors	1,744.63	1,750.92	
	1,744.63	1,750.92	

## Note:11

Inventories

Particulars	As at 30th Dec, 2023	As at 30th September, 2023
	Amount (Rs. in lakh)	Amount (Rs. in lakh)
Stores & Consumables	921.15	921.15
	921.15	921.15


### Note : 11.1

Stock of stores has been valued at Cost.

### Note:12 Trade Receivables :

Particulars	As at 30th Dec, 2023 Amount (Rs. in lakh)	As at 30th September, 2023 Amount (Rs. in lakh)
Trade Receivables		
(Unsecured, considered good unless otherwise stated)	and the second second second	
Outstanding for a period exceeding Six Months from the due date	69,525.96	70,264.55
Others- As per Ageing Schedule	A DESCRIPTION OF THE REAL PROPERTY OF THE REAL PROP	
Discount	Contraction of the American	
Less: Provision for doubtful debts	7,630.27	7,630.27
Total	61,895.69	62,634.28

\*Debtors Ageing Schedule Has not been prepared due to want of information





Kilo

MSPDCL



Notes Forming Part of Financial Statements for the Quarter Ended 31st Dec 2023

Note:13

Cash & Cash Equivalents:

Particulars	As at 30th Dec, 2023	As at 30th September, 2023
	Amount (Rs. in lakh)	Amount (Rs. in lakh)
Balances with banks	15,914.70	15,252.24
Cheque/DD- in hand (As certified) Cash in hand (As certified)	- 327.54	365.09
Total	16,242.23	15,617.33

### Note : 13.1

Cash in Hand has been certified by the Departmental Heads of respective DGM's. Bank Balances has been verified with Bank Balance Certificates that has been obtained from respective bankers to all the DGM's.

### Note : 14 Short Term Loans & Advances :

Particulars	As at 30th Dec, 2023 Amount (Rs. in lakh)	As at 30th September, 2023 Amount (Rs. in lakh)
Other Advances	1,162.65	1,152.63
Advace to suppliers	349.28	349.28
Deposits*	447.67	447.67
Total	1,959.60	1,949.58

\* Deposits represents the amount already disbursed by the Govt of Manipur for defined expenditure however, the same has been deposited in Treasury.

### Note 15

### Other Current Asstes

Particulars	As at 30th Dec, 2023	As at 30th Sep, 2023	
Particulars	Amount (Rs. in lakh)	Amount (Rs. in lakh)	
Tax Deducted at Source	231.62	223.27	
Accrued Interest on Sweep Accounts	163.50	327.00	
Total	395.12	550.27	



Managing Director MSPDCL





Chief Financial Officer Company Secretary



Notes Forming Part of Financial Statements for the Quarter Ended 31st Dec 2023 3RD FLOOR, NEW DIRECTORATE BUILDING, IMPHAL DIMAPUR ROAD IMPHAL WEST MN 795001 IN

### Note:16

### **Revenue from Operations**

Particulars	As at 31st Dec 2023	As at 30th Sept 2023
	Amount (Rs. in lakh)	Amount (Rs. in lakh)
Sales- Distribution	12,529.57	12,701.36
Sales- IEX & Deviation	3,540.89	3,015.36
Sale of Scrap	-	
Sales- Rooftop Solar	-	
Billing for Deposit Works	79.57	128.88
Tota	1 16,150.03	15,845.60

### Note : 17


### Other Income

Particulars	As at 31st Dec 2023	As at 30th Sept 2023	
	Amount (Rs. in lakh)	Amount (Rs. in lakh)	
Interest Income	114.11	216.75	
Grant in Aid-Revenue (Refer Note 26)	10,473.90	7,652.34	
Agency Charges@3.75%	6.49	5.09	
Amortisation of Deffered Income	952.10	952.10	
Loss Taken Over by Govt of Manipur	Service Directory		
Others	0.77	4.55	
Total	11,547.38	8,830.84	

### Note : 18

### **Employee Benefits Expense**

Particulars	As at 31st Dec 2023	As at 30th Sept 2023
	Amount (Rs. in lakh)	Amount (Rs. in lakh)
Salaries(Regular & Contractual) Provision For Leave Encashment & Gratuity	1,987.27	1,815.76
Total	1,987.27	1,815.76





Notes Forming Part of Financial Statements for the Quarter Ended 31st Dec 2023

### Note:19

### **Other Expenses**

Particulars	As at 31st Dec 2023	As at 30th Sept 2023 Amount (Rs. in lakh)
	Amount (Rs. in lakh	
Auditors Remuneration	0.40	0.40
ROC Filing Fees		
Advertisement Expenses	A DESCRIPTION OF A DESC	A share the state of the state
Bank Charges	1.22	[1] CARADONICS, LENGTH ON STRUCTURE (AREA CONSTRUCTION)
BEE Expenses	36.87	
Consultancy Charges	The second second second second	8.36
Ex-Gratia Payment		A CARLER AND A CARLER AND A
JERC Fees & Exp		and the second second
Office Expenses	34.39	43.60
Operation & Maintenance Exp	40.17	38.85
Legal Fees and Charges	7.35	1.06
Festival Expenses	5.22	36.79
Saubhagya Post Capitalisation Exp		The second second second
Printing & Stationery Expenses		Carl and the second second
Repair & Maintenance Expenses (Plant & Machinery)	4.63	19.82
Repair & Maintenance Expenses (others)	-	
Stores & Consumable	33.67	72.60
Prepaid Vending Charges		
Telephone Expenses		1999 State - 19
Travelling Exp		
Vehicle Hiring, Repairs and Maintenance	12.55	12.05
Interest and Penalty	and the second sec	0.39
	Total 176.47	254.59

### Note : 19.1

### Payment made to the Auditor during the year

Particulars	As at 31st Dec 2023	As at 30th Sept 2023
	Amount (Rs. in lakh)	Amount (Rs. in lakh)
Statutory Audit		
Tax Audit		Carlo and the second second
Limited Review	0.40	0.40
Tota	ol 0.40	0.40

# Note:20

### **Earning Per Share**

The following table reconciles the numerators and denominators used to calculate Basic and Diluted Earning Per Share for the year ended 31st December 2023 :

Particulars	As at 31st Dec 2023	As at 30th Sept 2023
	Amount (Rs. in lakh)	Amount (Rs. in lakh)
Profit/Loss after tax available to Equity Shareholders	3,368.97	(41.74)
Weighted Average Number of Share	1,00,50,000	1,00,50,000
Basic EPS (Amount in Rupees)	33.52	(0.42)
Diluted EPS(Amount in Rupees)	33.52	(0.42)
Face Value of per Equity Share(Amount in Rupees)	10.00	10.00

Directo

### Note:21

Comparitives have been provided based on last Reviewed quarterly statement.



Managing Director MSPDCL

Chief, Financial Officer

Company Secretary

MSPDCL